


DANGEROUS ROAD






SLOW DOWN






FED ZONE START






FED ZONE END





FEED ZONE 200 m





FED ZONE 500 m





TURN AROUND 100 m





TURN AROUND 200 m





TURN AROUND 500 m





TURN AROUND 100 m






TURN AROUND 200 m






TURN AROUND 500 m













ROUNDABOUT SIGN

